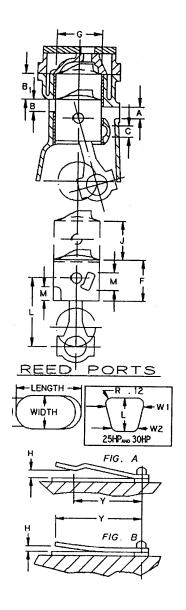
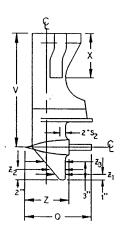
RACE CLASS: SST-60

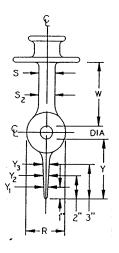


MANUFACTURER							OMC		
							JOHNSON /		
ADVERTISED SALES NAME							EVINRUDE		
						2	SST-60		
CLASS; DISPLACEMENT MAX in ³						in ³	SST-60; 56.1		
	NUMBER OF CYLINDERS					2	3		
	MIN. VOLUME OF COMBUSTION CHAMBER (INC'L SPARK PLUG HOLE) cm ³				cm ³	28.5			
CAL	CARBURETOR VENTURI ±				± .015	in	1.250		
			BORE	±015	in	1.500			
QUANTITY PER ENGINE					3				
	G CYLINDER		R BC	ORE	± .005	in	3.187	+.030 OEM Piston	Approved
	J	J PISTON S'		KE	±011	in	2.344		
	L	ROD LENGTH			± .006	in	4.000		
	K	DECK HEIGH		7	±012	in	6.375	6.363 Min	
	F	F PISTON LENG		TH	±030	in	2.600		
	M	PORT HEI	GHT	•	±030	in	2 @ 1.220		
	NUMBER OF A			TRANSFER			3		
NS	PORTS PER		В	EXHAUST			2		
POWERHEAD SPECIFICATIONS			С	PISTON					
	PORT HEIGHT		A	TRANSFER	± .035	In	2 @ 0.545; 1 @ 6.15		
			В	EXHAUST	± .035	In	.918 (plus chamfer)		
H			B ₁	EXHAUST	± .035	In	1.485	1.393 min. to Chamfer	See note # 3
			С	PISTON	± .035	In			
SP	PORT TIMING		Α	TRANSFER	± 2°	ATC	2 @ 118°; 1 @ 120°	See note # 4	
EAD			В	EXHAUST	± 2°	ATC	94°		
			С	PISTON	± 2°	ATC			
RH.	REED BLOCK (ONE CYLINDER)		# O	F PORTS			6		
Œ				NGTH x WIDTH	MAX	In	1.42x0.675	See note # 5	
POW				E OF PORTS	1417 121				
			RE.	REED MAT'L		010.04 1	C		
			RE	ED THICKNESS ±.001		In	.010 Steel or Blue 2 Stage Glass	See note # 6	
			Н	REED STOP HGT.	MAX	In	.280	See notes # 2 & # 6	
			Y	CHECKING DIS.	±.030	In	1.460		
	WEIGHT (ONE SET)			YWHEEL	MIN	Lbs	10.0		
			WR	PISTONS, RINGS, ROD, WRIST PIN, SPACERS, BEARINGS		Lbs	1.75		

Date: 2-20-2020

RACE CLASS: SST-60

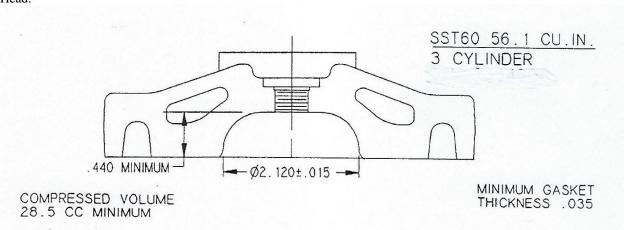




MAN	MANUFACTURER					OMC		
GEARCASE MODEL IDENTIFICATION						GR-39M		
ADVERTISED SALES NAME						JOHNSON / EVINRUDE		
	CEAD	RATIO				SST-60 15:28		
	X	± .25	in	13:28				
	Λ	EXHAUST TUBE LENGTH- POWERHEAD BASE TO PRII TUBE END	1.23	111	7.69			
	Q	TORPEDO LENGTH (W/ PRO	MAX	in	19.3			
	R	TORPEDO WIDTH	MIN	in	3.30			
	S	STRUT WIDTH	MIN	in	1.5			
S	S_2	STRUT WIDTH (2" FORWAR TRAILING EDGE	MIN	in				
TION	W	DIS. FROM PROPSHAFT TO CAVITATION PLATE	± .2	in	6.25			
SPECIFCATIONS	Y	LENGTH OF SKEG FROM PROPSHAFT	± .2	in	6.40			
EC	Z	TORPEDO LENGTH	± .2	in	14.125			
	V	PROPSHAFT CENTERLINE TO POWERHEAD BASE	LONG SHAFT	± .2	in			
GEARCASE			SHORT SHAFT	± .2	in	23.5		
3E/	\mathbf{Y}_{1}	SKEG THICKNESS	MIN	in	.16	See note # 10		
	Y ₂	SKEG THICKNESS	MIN	in	.200	See note # 10		
	Y ₃	SKEG THICKNESS	MIN	in	.240	See note # 10		
	Z_1	SKEG CORD LENGTH	± .2	in	4.90	See note # 10		
	Z_2	SKEG CORD LENGTH	± .2	in	5.80	See note # 10		
	Z_3	SKEG CORD LENGTH	± .2	in	6.60	See note # 10		
	DIA	PROPSHAFT DIA	± .01	in	.875			

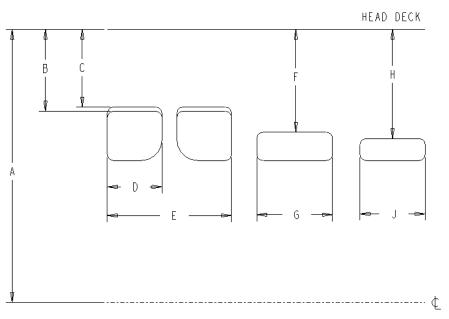
SST-60 NOTES

1. Head:

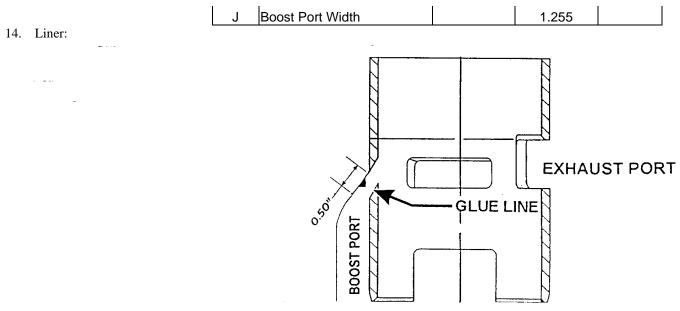


- 2. Incorporates .012 shims under one or both reed stops.
- 3. Ports are machined at timing edge. Cylinder passages are as cast and may have mismatch at sleeve. B₁ dimension to top of chamfer = 1.393 minimum.
- 4. Port timing tolerance on boost port = $+4^{\circ} / -2^{\circ}$
- 5. Dimensions for center port = $1.450 \log x .675$ wide (maximum).
- 6. Standard SST 60 reed is steel .010 thick and reed stop height is H=.280 maximum. Alternate reed for SST-60 may be used: OMC P/N 568428, bottom reed = .028±.003; top reed .017±.003, H = .300 maximum.
- 7. Early production piston length is 2.500±.030.
- 8. Water pump: A plastic outer with 1 piece steel inner utilizes a 3 blade impeller, while the 2 piece steel inner utilizes a 6 blade impeller.
- 9. SST-60 may or may not have two through holes in the piston at the exhaust bridge for oiling.
- 10. Or per OMC P/N 568295 Templet Kit.
- 11. Can only use Foam Mold block.
- 12. RaPair replacement ignition parts are approved P/N: Stator 173-3724, Trigger 113-3378, Rectifier 153-3408, Coil 183-2508, Power Pack 113-2115.
- 13. For ease of inspection, see table below for measuring ports from the Top Deck to the Top of the Ports.
- 14. SST 60 Cylinder Head P/N 335460 may be substituted with like production 56.1 cu.in. cylinder head. Must meet SST60 dimensions and cylinder head pockets must remain as cast.

SST-60 NOTES



	Port Measurements from Block Top Deck down to Top of Port			
	SST 60	Minimum	Maximum	
		Inches	Inches	
Α	Deck Height	6.363	6.387	
В	Exhaust Port	1.450	1.520	
С	Exhaust Port Chamfer	1.393	1.465	
D	Exhaust Port Width per port		1.075	
Е	Exhaust Port Width overall			
F	Transfer Port	1.825	1.890	
G	Transfer Width		1.580	
Н	Boost Port	1.860	1.950	



It is allowable to remove the glue line in the casting of the Boost Port only as diagramed. The cas aluminum surface may be ground to match up with the machined edge of the sleeve. You are allowed to grind back into the Boost Port ½ inch on all sides. If grind marks extend past ½ inch into the port, your motor will be illegal. The intent is to remove<u>only</u> the glue line and the mismatch with the sleeve, the port shape and angle are to remain stock appearing. The sleeve cannot be altered or modified in any way

Date: 2-20-2020

SST 60 Technical Standards

Max. Total Cu. In. Minimum Minimum Displacement Boat Length Boat Weight 56.1 (920cc) 14' 825 Lbs.

Minimum Age requirements 16

Total Cu. Ft. of Foam

in Boat, Including

Cockpit

Cockp

SST 60 5.5 CF 3.5 CF

SST 60 Boat Standards (see also Rule 18)

- (1) Any design of boat including bottom, deck, cockpit openings and seating arrangements shall be permissible so far as boat meets minimum length.
- (2) Power trim and/or adjustable spoilers shall be allowed in SST 60 classes.
- (3) SST 60 classes can change engine wiring to allow 24-volt starting system.

SST 60 Motor Standards (see also Rule 20)

- (1) All cowling and engine graphics and colors shall be essentially the same as OEM, with updating to later models allowed only as a complete OEM design.
- (2) The SST 60 classes' gearcases may have their outside surfaces contoured, however they must meet the requirements of the OPC Engine Specification sheets (only). The outside surfaces of the gearcases may be either painted or unpainted. If they are painted, the color of the paint must be the same as the original factory motor color. If the gearcases are unpainted, any surface finished is acceptable.
- (3) SST 60 class may use alternate plastic reeds OMC part number 568428.
- (4) SST 60 class may replace up to three sleeves with OMC replacement sleeves or Advanced sleeves.

Date: 2-20-2020

(5) Glue line may be removed on "Boost Port" only. (The Motor Technical Committee established the specifications printed on the inspection sheet).

Revisions:

Rev: 02.25.15 Part number correction, Note #12, trigger part number corrected to 133-3378.

Rev: 02.20.20 Cylinder head part number removed, Note#14 Added.